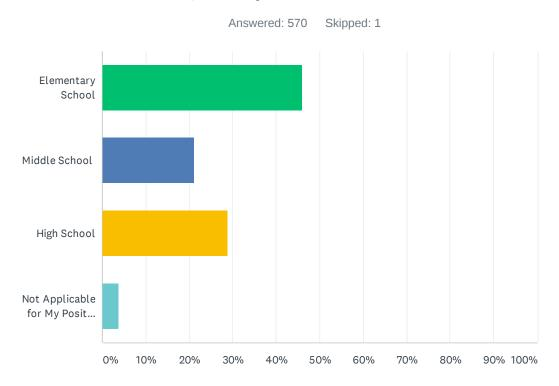
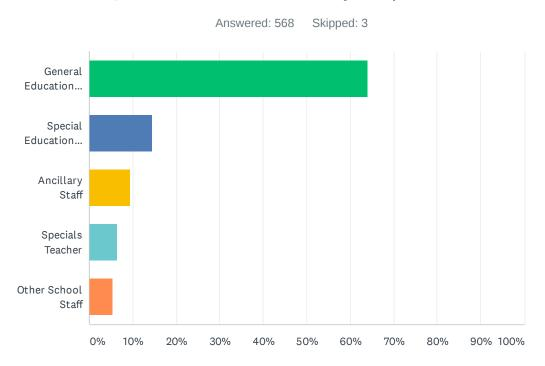
Q1 Are you based at a...



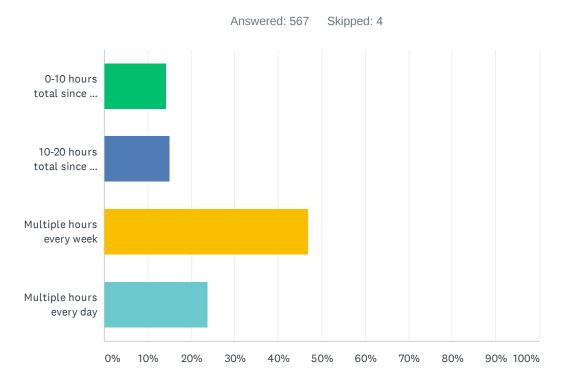
ANSWER CHOICES	RESPONSES	
Elementary School	45.96%	262
Middle School	21.23%	121
High School	28.95%	165
Not Applicable for My Position (Multiple or None of the Above)	3.86%	22
TOTAL		570

Q2 What best describes your position



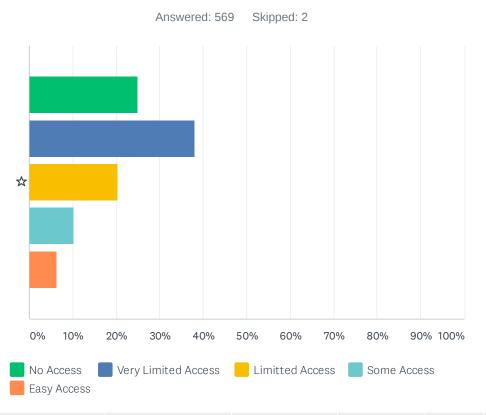
ANSWER CHOICES	RESPONSES	
General Education Teacher	64.08%	364
Special Education Teacher	14.44%	82
Ancillary Staff	9.51%	54
Specials Teacher	6.51%	37
Other School Staff	5.46%	31
TOTAL		568

Q3 Due to the complications in district technology, how much time have you had to spend working outside of contract hours



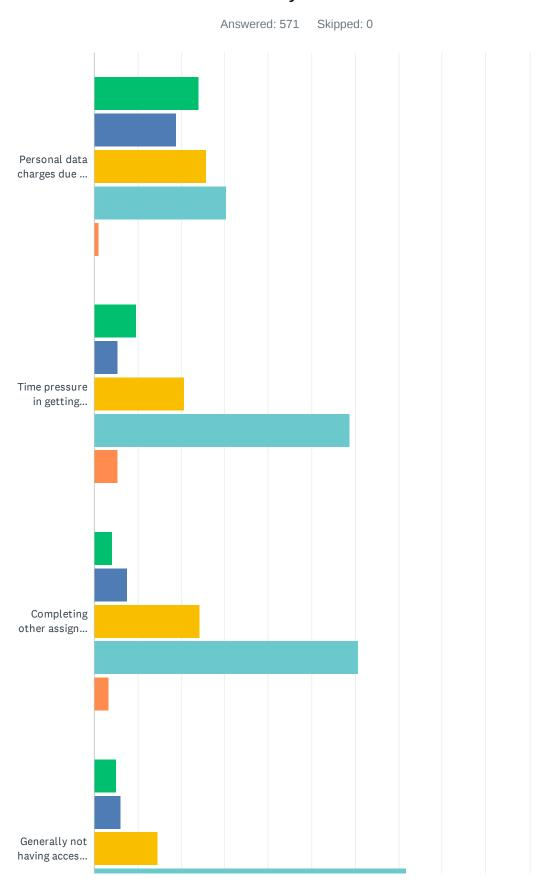
ANSWER CHOICES	RESPONSES	
0-10 hours total since the October shutdown	14.29%	81
10-20 hours total since the October shutdown	14.99%	85
Multiple hours every week	46.91%	266
Multiple hours every day	23.81%	135
TOTAL		567

Q4 On a 1-5 scale, please rate your current ease of access to a district computer with internet connectivity during your contract hours

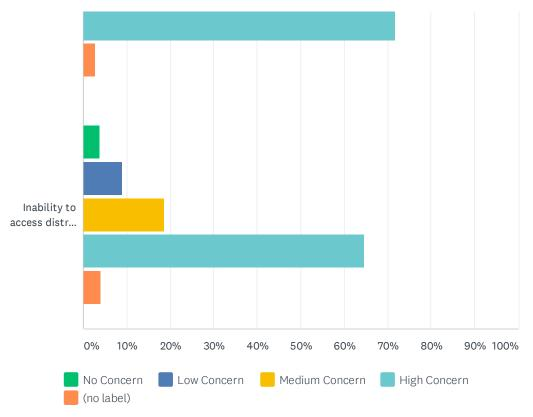


	NO ACCESS	VERY LIMITED ACCESS	LIMITTED ACCESS	SOME ACCESS	EASY ACCESS	TOTAL	WEIGHTED AVERAGE
☆	24.96% 142	38.14% 217	20.39% 116	10.19% 58	6.33% 36	569	2.35

Q5 Please rank the following concerns from low concern to high concern for you

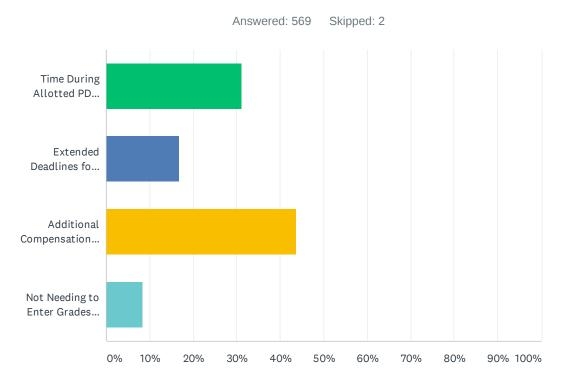


District Technology Survey



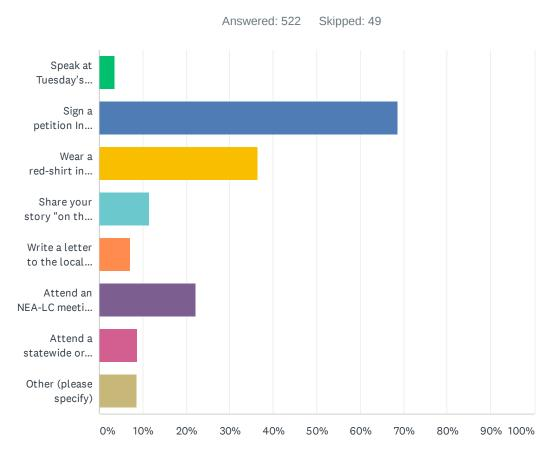
	NO CONCERN	LOW CONCERN	MEDIUM CONCERN	HIGH CONCERN	(NO LABEL)	TOTAL	WEIGHTED AVERAGE
Personal data charges due to hot-spots and internet access that has not been reimbursed	23.99% 136	18.87% 107	25.75% 146	30.34% 172	1.06%	567	2.66
Time pressure in getting grades done by established deadlines	9.65% 55	5.44% 31	20.70% 118	58.77% 335	5.44%	570	3.45
Completing other assigned work such as lesson planning and IEPs	4.20% 24	7.53% 43	24.17% 138	60.77% 347	3.33% 19	571	3.51
Generally not having access to a computer for work purposes	4.92% 28	5.98% 34	14.59% 83	71.70% 408	2.81% 16	569	3.62
Inability to access district systems, such as synergy, from home due to login complications or other issues	3.86% 22	8.95% 51	18.60% 106	64.56% 368	4.04%	570	3.56

Q6 What of the following possible options would be your preferred way to address some of the challenges faced by staff?



ANSWER CHOICES	RESPONSES	
Time During Allotted PD Schedule for Entering Grades, Other work	31.11%	177
Extended Deadlines for Entering Grades	16.70%	95
Additional Compensation for Hours Worked Over Contract Time	43.76%	249
Not Needing to Enter Grades Retroactively	8.44%	48
TOTAL		569

Q7 What action might would you be willing to take in support of educator-driven solutions to the current technology situation?



ANSWER CHOICES	RESPONSES	
Speak at Tuesday's school board meeting (December 17)	3.64%	19
Sign a petition In favor of an educator-supported solution	68.58%	358
Wear a red-shirt in solidarity (red for ed) at Tuesday's Board meeting or another event	36.40%	190
Share your story "on the record" so that we can draw on it in our advocacy	11.49%	60
Write a letter to the local press	7.09%	37
Attend an NEA-LC meeting regarding this issue	22.22%	116
Attend a statewide or national training on educator organizing	8.81%	46
Other (please specify)	8.62%	45
Total Respondents: 522		

Q8 If you be willing to share your concerns with either the school board or district administrators if given the opportunity, or if you would like us to follow up with you on any of the above issues, please provide your name and contact information. This is optional, and due to the urgency of the situation, we may not be able to follow up with every respondent individually, but would still appreciate your contact information if you're willing to take action.

Answered: 94 Skipped: 477

ANSWER CHOICES	RESPONSES	
Name	96.81%	91
School	96.81%	91
Address	0.00%	0
Address 2	0.00%	0
City/Town	0.00%	0
State/Province	0.00%	0
ZIP/Postal Code	0.00%	0
Country	0.00%	0
Email Address	90.43%	85
Phone Number	87.23%	82

Q9 Any other additional comments?

Answered: 126 Skipped: 445